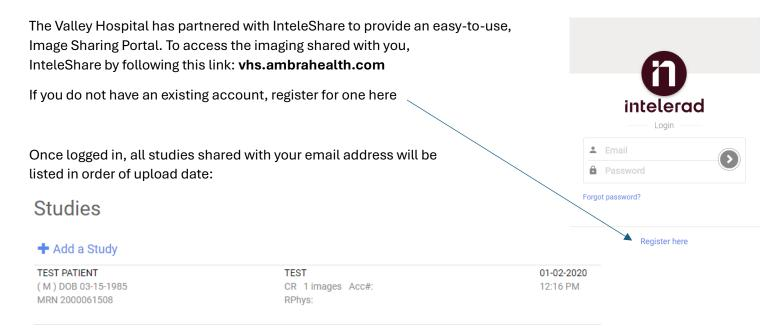
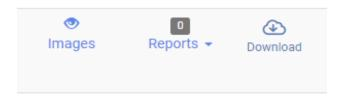
## InteleShare<sup>™</sup>

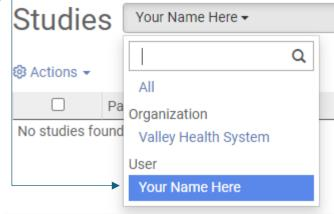
## **Accessing Shared Imaging**



If you have an account which has access to an existing organization within InteleShare, you will need to select the *User Worklist* from the dropdown list next to **Studies**: ¬

The imaging shared with you can be downloaded or shared to additional users via email. Images can be viewed from the Image Sharing Portal, as well. To access these tools, use the icons to the right of the study entry.





Studies selected for download will import via your browser and will include a local copy of the InteleShare ProViewer. To Share a study by email, select one or more studies using the checkboxes on the right of the screen. Once selected, click the Share button.



In the pop-up window, select Email from the options shown. Enter the email address you wish to deliver the imaging to. Click *Share Studies* to finalize.



Please contact InteleShare support at (888) 315-0790 or email us at support@intelerad.com